

University of Northern Iowa





2019-2020 Graduate Program Survey







Office Institutional Research and Effectiveness

101 Seerley Hall

ir.uni.edu

Table of Contents

Graduate College Staff	3
Degrees Awarded 2019 – Spring 2020	4
Graduate Demographics	5
Degrees Awarded over 5 Years	6
Survey Methodology	9
Post Graduation Activity	10
Activity During UNI Experience	11
Reasons to Attend UNI	13
Confidence in Graduate Experience	14
Graduate Education Finance	16
Survey Sample	17



Dr. Jennifer J. Waldron, Dean of the Graduate College

Dr. Gabriela Olivares, Associate Dean of the Graduate College

Rubina Chowdhury, Secretary III

Jason Cox, Graduate Admissions Coordinator

Diego Saavedra Rojas, Program Assistant

Susan Schweiger, Graduate Student Life Director

Kathryn Wohlpart, Thesis & Dissertation Services Coordinator



Graduate Degrees Awarded Summer 2019-Spring 2020

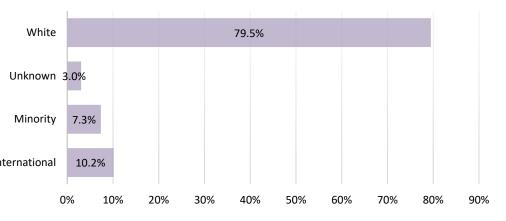
Program	Degree Count	Program	Degree Count
Accounting	9	Mathematics: Math Emphasis	4
Allied Health, Recreation, & Community Services	2	Mathematics: Secondary Teaching	13
Athletic Training	3	Music	1
Biology	5	Music Education	6
Business Administration	37	Physical Education: Kinesiology & Sport Performance	14
Communication Studies: General Communication	5	Performance: Voice	5
Communication Studies: Mass Communication	1	Philanthropy/Nonprofit Development	11
Communication Studies: Organizational Communication	1	Piano Performance & Pedagogy	1
Communication Studies:Performance Studies	3	Post-Seconary Education: Student Affairs	20
Conducting	1	Performance: Wind/Percussion/Keyboard/String	4
Counseling: Clinical Mental Health	15	Principalship	29
Counseling: School Counseling	16	Psychology: Clinical Science	2
Doctor of Industrial Technology	1	Psychology: Social Psychology	5
Doctor of Technology	1	Public Policy	9
Early Childhood Education	1	Social Work: 2-Year Trauma Informed Practice	14
Educational Psychology with Context and Techniques of	10	Social Work: Advanced Trauma Informed Practice	17
Assessment	10	School Library Studies	8
Educational Psychology - School Psychology	8	Science Education	3
Educational Psychology: Professional Development for Teachers	1	Social Science	12
Education (Curriculum & Instruction)	4	Spanish	1
English: Creative Writing	3	Special Education: Consultant	12
English: Literature	1	Special Education: Field Specialization	3
Geography	2	Speech-Language Pathology	53
History	5	Teaching English to Speakers of Other Languages/Spanish	2
History: Public History	1	Teaching English to Speakers of Other Languages	4
Health Education: Community Health Education	3	Teacher Leadership International Educators	12
Health Education: Health Promotion/Fitness Management	4	Technology	4
Instructional Technology	9	Technology: Engineering Management	2
Jazz Pedagogy	2	Technology: Technology Management	2
Leisure, Youth & Human Services	10	Women's and Gender Studies	4
Literacy Education	4		
Math: Community College Teaching	18	Grand Total	463



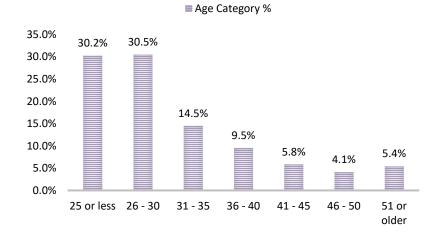
2019 - 2020 Graduates (N = 463)

GRADUATES BY RACE

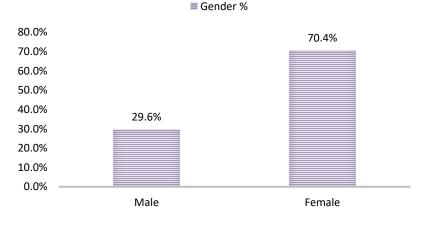
Graduation Term							
	Ν	%					
Summer 2019	137	29.6%					
Fall 2019	109	23.5%					
Spring 2020	217	46.9%					
Total	463	100.0%					



GRADUATES BY AGE



GRADUATES BY GENDER



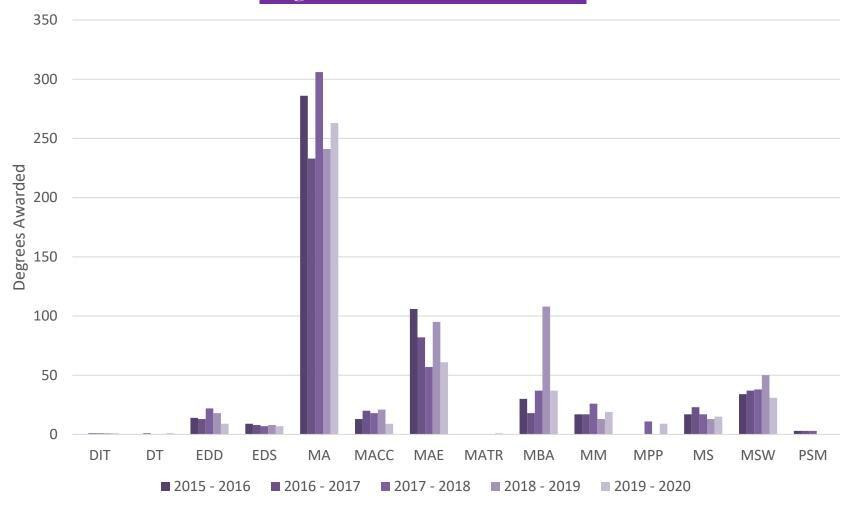
University of **Northernlowa**

Degrees Awarded over 5 Years

	2015	- 2016	2010	- 2017	2017	- 2018	2010	- 2019	2010	- 2020
	2015	- 2016	2016	- 2017	2017	- 2018	2018	- 2019	2019	- 2020
DIT	0	0.0%	1	0.2%	1	0.2%	1	0.2%	1	0.2%
DT	0	0.0%	1	0.2%	0	0.0%	0	0.0%	1	0.2%
EDD	14	2.6%	13	2.9%	22	4.1%	18	3.2%	9	1.9%
EDS	9	1.7%	8	1.8%	7	1.3%	8	1.4%	7	1.5%
MA	286	54.1%	233	51.1%	306	56.4%	241	42.4%	263	56.8%
MACC	13	2.5%	20	4.4%	18	3.3%	21	3.7%	9	1.9%
MAE	106	20.0%	82	18.0%	57	10.5%	95	16.7%	61	13.2%
MATR	0	0.0%	0	0.0%	0	0.0%	0	0.0%	1	0.2%
MBA	30	5.7%	18	3.9%	37	6.8%	108	19.0%	37	8.0%
MM	17	3.2%	17	3.7%	26	4.8%	13	2.3%	19	4.1%
MPP	0	0.0%	0	0.0%	11	2.0%	0	0.0%	9	1.9%
MS	17	3.2%	23	5.0%	17	3.1%	13	2.3%	15	3.2%
MSW	34	6.4%	37	8.1%	38	7.0%	50	8.8%	31	6.7%
PSM	3	0.6%	3	0.7%	3	0.6%	0	0.0%	0	0.0%
Total	529	100.0%	456	100.0%	543	100.0%	568	100.0%	463	100.0%

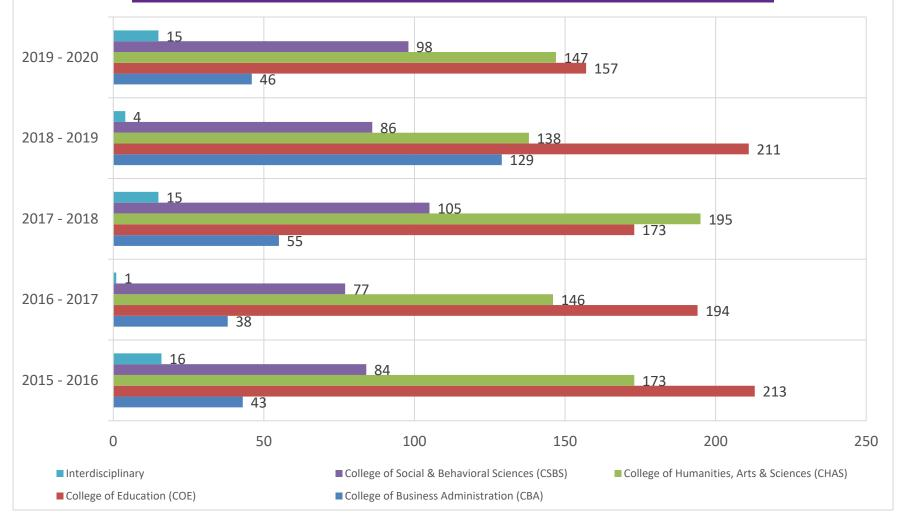


Degrees Awarded Over 5 Years





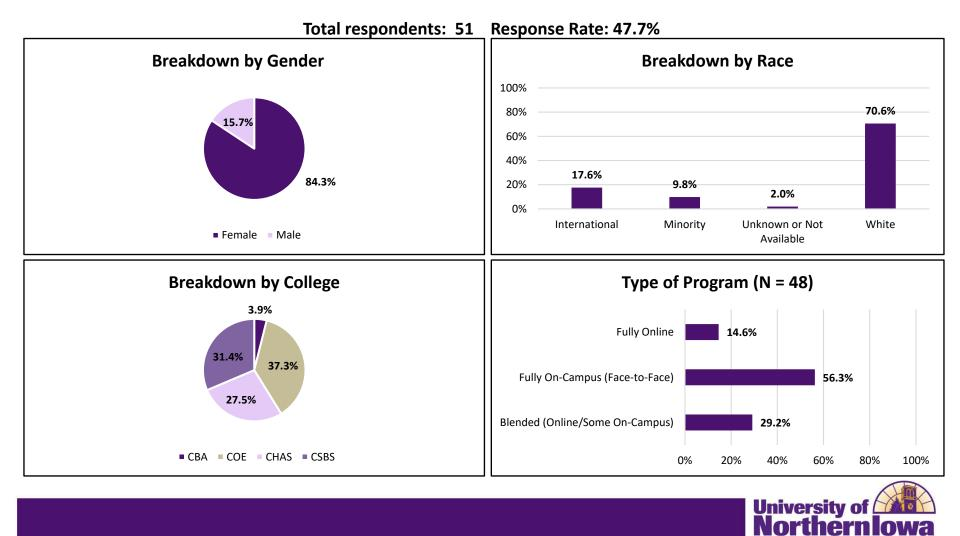
Degrees Awarded Over 5 Years - Breakdown by College



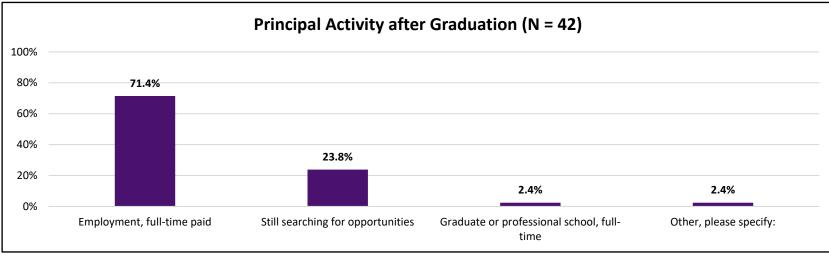


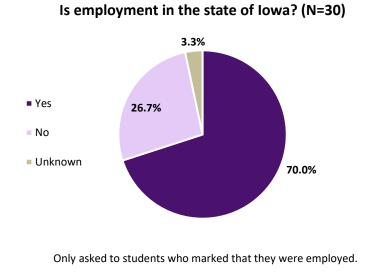
Survey Methodology

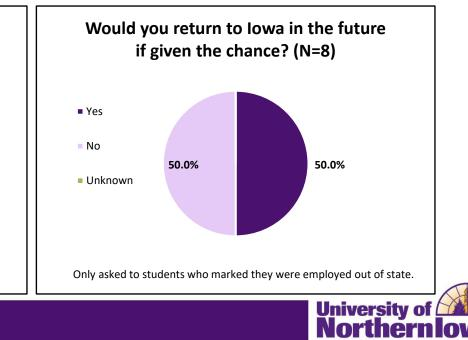
In 2019-2020, the Graduate Program Survey was administered by the University of Northern Iowa's Office of Institutional Research & Effectiveness using the online survey tool, Qualtrics. The purpose of the study was to gain feedback about the educational experiences of UNI graduates. The survey results help the university provide a better graduate experience for future students. The survey was e-mailed to all graduate students who were eligible to graduate in Fall 2019. **Due to COVID-19 the survey was only administered in Fall 2019.**



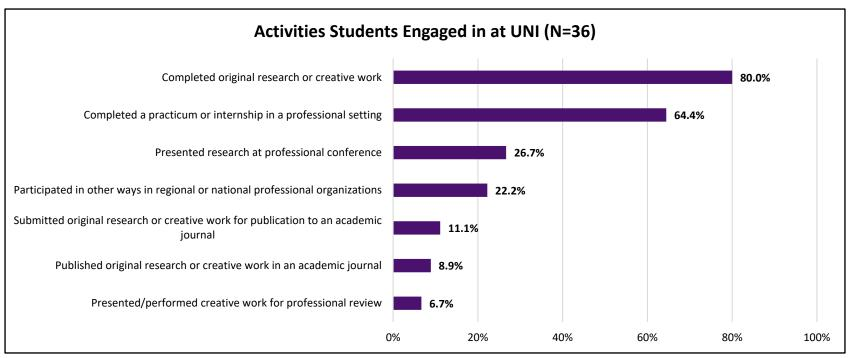
Post-Graduation Activity

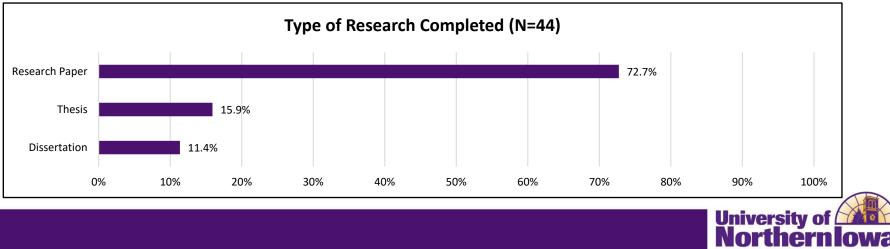


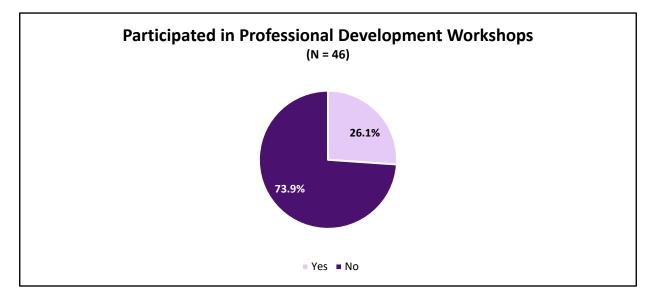


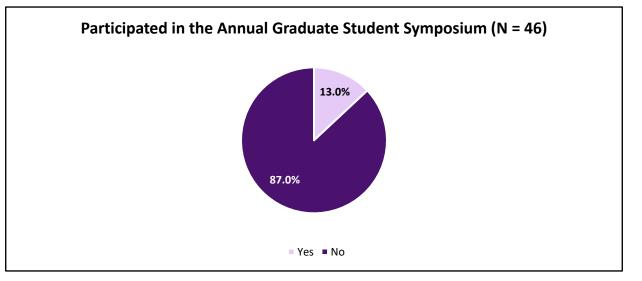


Activity During UNI Experience



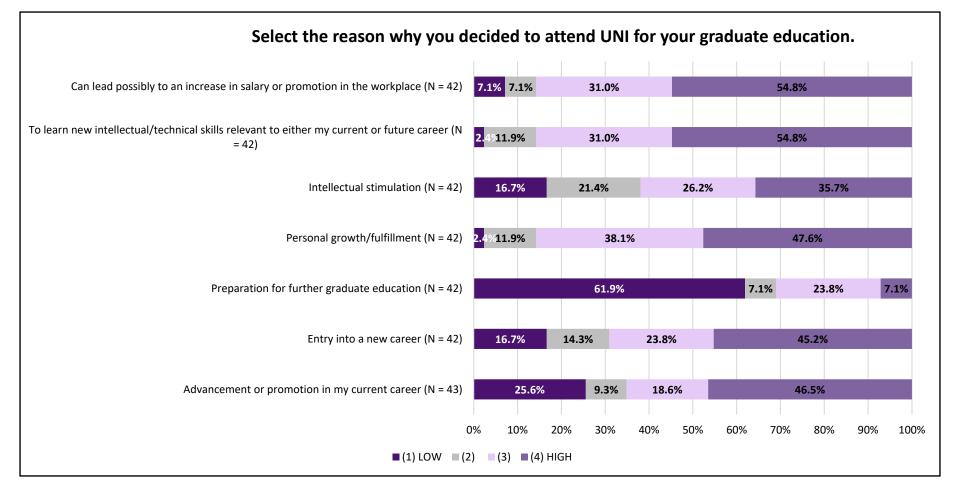






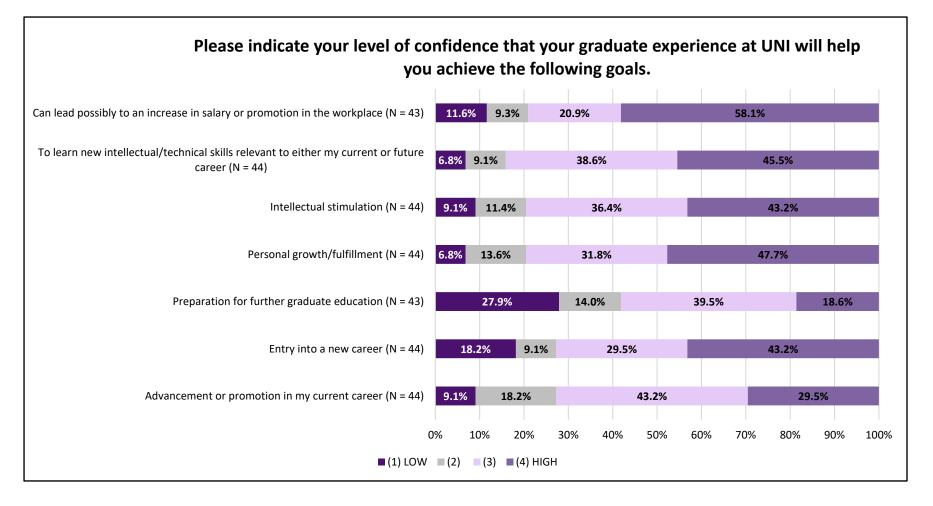
University of Northern

Reasons to Attend UNI



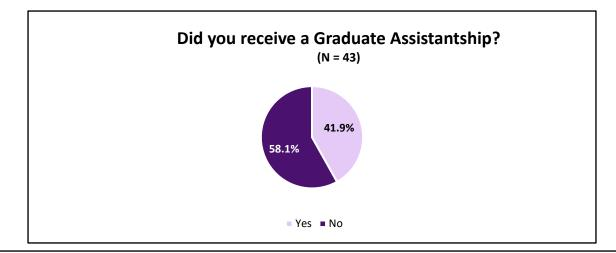


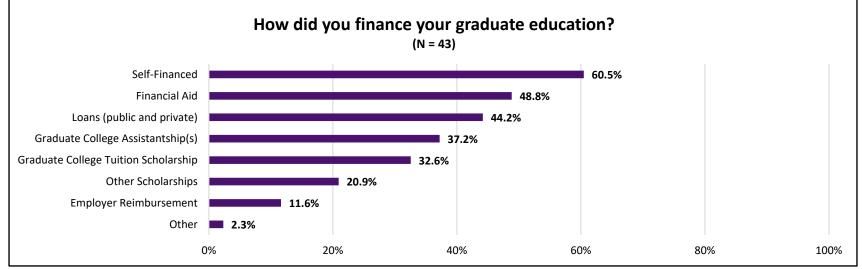
Confidence in Graduate Experience



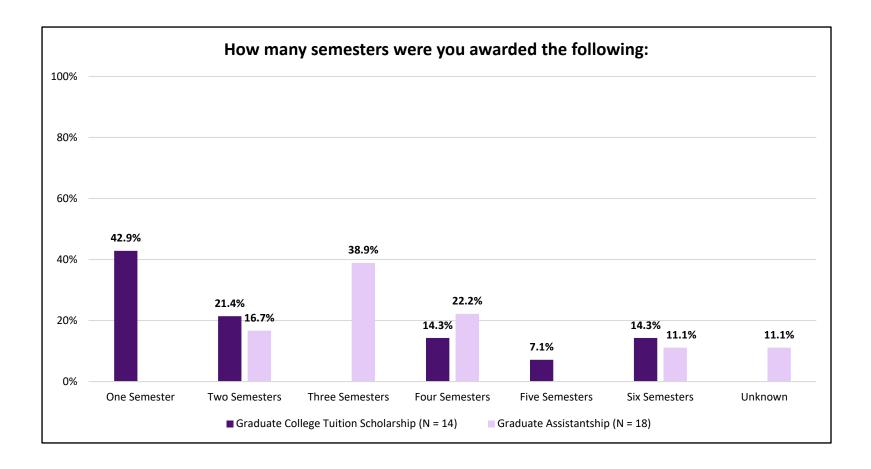


Graduate Education Finance











Survey Sample



UNI Graduate College - End of Program Survey

CONGRATULATIONS on your graduation! Thank you for completing this survey. Your responses will be used for graduate program improvement and will not be linked in any way to your records. Individual responses to this survey will be confidential. Survey findings will be reported in aggregate only.

Background Information

Student Information

Student Name Student ID

Types of program you were in:

Fully On-Campus (Face-Io-Face)
Fully Online
Blended (Online/Some On-Campus)

Ŧ

Name of program:

Which of the following did you complete?

Thesis

Dissertation

Research Paper



Please mark each of the following activities that you participated in during your graduate education at UNI.

Completed original research or creative work

Submitted original research or creative work for publication to an academic journal

Published original research or creative work in an academic journal

Presented/performed creative work for professional review (recital, reading, etc.)

Presented research at professional conference

Participated in other ways in regional or national professional organizations (leadership positions, membership, etc.)

Completed a practicum or internship in a professional setting

Did you participate in the Annual Graduate Student Symposium?

Yes

Did you participate in any Professional Development Workshops hosted by the Graduate College?

Yes

No



Below are some reasons for going to graduate school. Select the reason why you decided to attend UNI for your

graduate education.

	(Low) 1	2	3	4 (High)
Advancement or promotion in my current career	0	0	0	0
Entry into a new career	0	0	0	0
Preparation for further graduate education	0	0	0	0
Personal growth/fulfillment	0	0	0	0
Intellectual stimulation	0	0	0	0
To learn new intellectual/technical skills relevant to either my current or future career	0	0	0	0
Can lead possibly to an increase in salary or promotion in the workplace	0	0	0	0

Please indicate your level of confidence that your graduate experience at UNI will help you achieve the

following goals:

	(Low) 1	2	3	4 (High)
Advancement or promotion in my current career	0	0	0	0
Entry into a new career	0	0	0	0
Preparation for further graduate education	0	0	0	0
Personal growth/fulfillment	0	0	0	0
Intellectual stimulation	0	0	0	0
To learn new intellectual/technical skills relevant to either my current or future career	0	0	0	0
Required for entry to work in desired field	0	0	0	0



Please indicate the extent to which you agree or disagree with the following statements

	Strongly Disagree	Disagree	Agree	Strongly Agree	Not Sure
Most of the graduate courses I took at UNI were intellectually demanding	0	0	0	0	0
Most of my graduate instructors were intellectually stimulating	0	0	0	0	0
My graduate learning experience was cumulative over a series of courses in my program	0	0	0	0	0
The overall quality of graduate teaching at UNI is excellent	0	0	0	0	0
The faculty in my graduate program were committed to advancing student learning	0	0	0	0	0
At least one graduate faculty member showed an active interest in my educational/career goals	0	0	0	0	0
Most of my courses in my graduate program were readily available when I wanted to take them	0	0	0	0	0
The UNI community encourages the examination of diverse and controversial ideas in its graduate programs	0	0	0	0	0
Because of my experiences at UNI, I intend to be engaged more in my community after graduation.	0	0	0	0	0
I believe I have received a high quality graduate education from UNI	0	0	0	0	0
I experienced a strong sense of community with other students in the program	0	0	0	0	0
While at UNI, I connected with graduate students outside of my major program.	0	0	0	0	0
I would recommend my graduate program to a prospective graduate student	0	0	0	0	0



Did you receive a graduate assistantship award?

							How did you finance you
Yes							
No							Please select all that apply:
If yes, how	did the assistant	ship contribute to you	r graduate education	nal experiences with	remard to professiona		Financial Aid
developme					Self-Financed		
						1	Employer Reimbursement
							Loans (public and private)
How many	semesters were y	you awarded a Gradua	ate College Tuition S	Scholarship?			Graduate College Tuition Scholarship
0 Number of	1 Semesters	2	3	4	5	6	Graduate College Assistantship(s)
•							Other Scholarships
How many	semester were yo	ou awarded a Graduat 2	te College Assistant 3	ship?	5	6	Other (please specify)
0 Number of :		2	3	4	Э	б	



ur graduate education?

Plans following Graduation

What is MOST LIKELY to be your PRINCIPAL activity upon graduation from UNI?

Still searching for opportunities

Employment, full-time paid

Employment, part-time paid

Graduate or professional school, full-time

Graduate or professional school, part-time

Additional undergraduate coursework

Military service

Volunteer activity

Other, please specify:



Employment Information

Job Title:	
Name of Employing Organization:	
City:	
State:	
Start Date:	

Annual Salary Range (\$)

Under \$30,000		
\$30,000 - \$50,000		
\$50,000 - \$75,000		
\$75,000 - \$100,000		
Over \$100,000		

Is this job in the state of lowa?

Yes			
No			

Would you return to lowa in the future if given the chance?

Yes		
No		



Plans for Further Education

What are your continuing education plans?

Accepted to another graduate/professional program

Currently applying to programs, not yet accepted

Which best describes your educational status?

Full-time

Part-time

Please provide the following:

Institution Name:	
City:	
State:	
Degree Program:	
Start Date:	
Degree Level Sought:	



Additional Information

Please list the name(s) of any faculty members who have had a positive influence on your development as a graduate student at UNI.

Please list the name(s) of any staff members who have had a positive influence on your development as a graduate student at UNI.

NOTE: By clicking the arrow right, you will be completed with the survey. You are allowed to go back and change any answers before you submit, but after clicking the arrow right, you will have submitted this survey.









Institutional Research & Effectiveness

101 Seerley Hall Cedar Falls, IA 50614-0005 ir.uni.edu

