General	Docket
---------	--------

April 2009

Board of Regents, State of Iowa TO:

FROM: University of Northern Iowa

Approval of University of Northern Iowa Annual Governance Report on Faculty Activities ACTION REQUESTED:

# University of Northern Iowa 2009 Annual Governance Report on Faculty Activities

#### Overview

The University of Northern Iowa (UNI) participates with the Board of Regents staff and the other two Regent institutions to produce the Annual Report that best represents faculty activities in the Regent institutions within designated areas of responsibility. This 2009 *Report on Faculty Activities* is based on elements identified through that ongoing collaboration and according to the guidelines and reporting requirements.

## 1. What do faculty do?

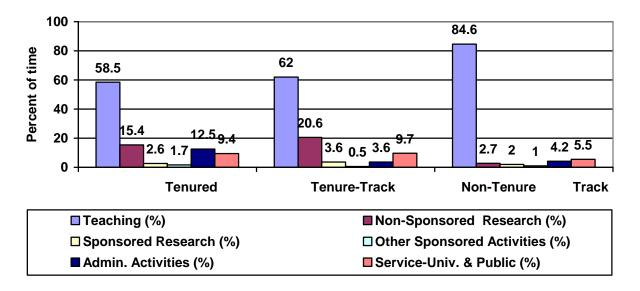
The primary mission of the University of Northern Iowa is teaching supported by research/scholarship and service. The "standard portfolio" for tenured and tenure-track faculty, including instructional duties, scholarly activities, and services, provides a balance that achieves this mission.

Faculty activities examine the percentage of time associated with teaching, research and other sponsored activities, administrative duties and other University public and professional services. The following table presents an analysis of UNI faculty allocation of time by faculty status among such activities. Full-time faculty at UNI spends more than 62% of their time in instructional related activities. On average full-time faculty also spend 19% of their time for research related activities. Administrative and other professional service amounts to an additional 19%.

## Faculty Allocation of Time (%) by Status

	Tenured	Tenure-Track	Non-Tenure Track	All Full-Time Faculty
Teaching (%)	58.5	62.0	84.6	62.0
Non-Sponsored Research (%)	15.4	20.6	2.7	15.0
Sponsored Research (%)	2.6	3.6	2.0	2.7
Other Sponsored Activities (%)	1.7	0.5	1.0	1.4
Admin. Activities (%)	12.5	3.6	4.2	9.8
Service-Univ. & Public (%)	9.4	9.7	5.5	9.0
Total - All Activities (%)	100	100	100	100

Survey administered fall semester 2008



As might be expected, tenured faculty, though spending most of their time in teaching activities, also make significant contributions to the University in scholarship and service roles as well as serving part-time in administrative functions. Probationary faculty devote proportionately more of their activity to teaching and scholarship and less to administrative functions. The goals in UNI's Strategic Plan include "providing intellectually challenging experiences for students", "maintaining a faculty distinguished by their creative and intellectually rigorous teaching and scholarship" and "focusing the involvement of the University in addressing critical local, state, national and global needs."

The faculty portfolio provides an ongoing history of each faculty member's assigned responsibilities and serves to illustrate how the individual faculty member fulfills the teacher/scholar model and contributes to the mission of the institution. Since faculty workload assignments are to some degree influenced by the academic discipline, each department specifically articulates its expectations for faculty in each of the three areas: teaching, research/scholarship & creative activity, and service. The faculty member's portfolio assignment is determined on an annual basis by consultation between the department head and the faculty member. The yearly performance evaluation process conducted at the departmental level provides the faculty member with written feedback that is consistent with her/his assignment and the established criteria for evaluation. Assigned responsibilities for the majority of faculty at UNI continue to be a balance of teaching, research/scholarship, and service. The standard load is to teach nine credit hours per semester and also to be actively engaged in research/scholarship & creative activities and service.

#### 2. How many hours per week do faculty work?

In a self-reported faculty survey administered Fall 2008 and Spring 2009 to all full-time faculty members, UNI faculty reported working an average of 54.3 hours per week. Tenured faculty work an average of 54.1 hours and the tenure-track faculty work at an average of 54.9 hours per week; non-tenure track faculty, who are on term appointments, work at around 46.9 hours per week.

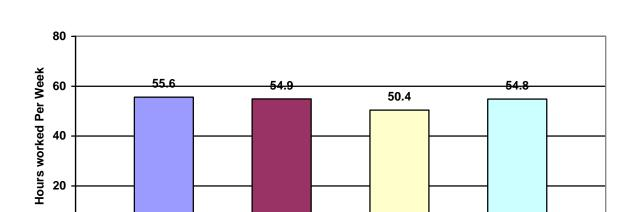
Number of Hours Worked by Faculty Per Week				
		Average Hours Worked Per Week		
Faculty Status	Count	Reported		
Tenured	202	54.1		
Tenure-Track	80	54.9		
Non-Tenure Track (Term)	35	46.9		
Total	329	53.6		
Average No. of Hours Worked by Tenured and Tenure-Track Faculty	282	54.3		
Survey administered fall and spring semesters				

Total sample size was 583 and the average return rate was 57.1%

■ Tenure-Track

0

■ Tenured



This survey was conducted for five weeks in the fall semester and for five weeks in the spring semester. Approximately twenty nine faculty (14 professors, 18 associate professors, 14 assistant professors and 12 instructors) were surveyed each of the 10 weeks for a total of 583 surveys. The surveys were colored-coded by week and were also coded to identify tenured or tenure-track faculty.

□ Non-Tenure Track (Term)

☐ All Faculty

## 3. Who is actually teaching the students?

Full Time Equivalent Students (FTE) Taught by Faculty Status

	Undergraduate		Graduate		Total	
	FTE	%	FTE	%	FTE	%
Tenured	4,988	49.0	708	66.2	5,695	50.7
Tenure-Track	1,635	16.1	173	16.1	1,808	16.1
Non-T/TT Full-Time Term Instructors	694	6.8	20	1.9	714	6.4
T/TT and Full-Time Subtotal	7,316	71.9	901	84.2	8,217	73.1
Non-Tenure Track	2,775	27.3	163	15.2	2,938	26.1
Graduate Assistants	81	0.8	6	0.5	86	0.8
Total	10,172		1,069		11,241	
Undergraduate FTE = 15 credit hours						

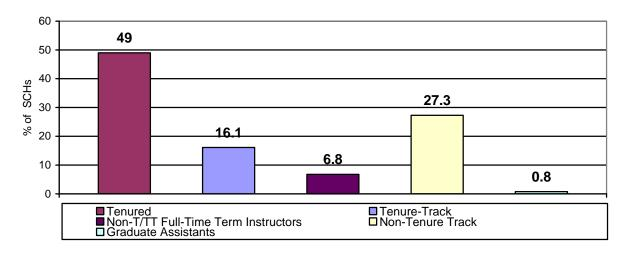
Undergraduate FTE = 15 credit hours Graduate FTE = 9 credit hours

## 4. Are tenured faculty teaching undergraduate students?

At UNI, 71.9% of the undergraduate student credit hours are taught by tenured, tenure-track faculty and full-time term instructors. Less than 1% of student credit hours are taught by GAs.

**Undergraduate Student Credit Hours (SCH) Taught by Faculty Status** 

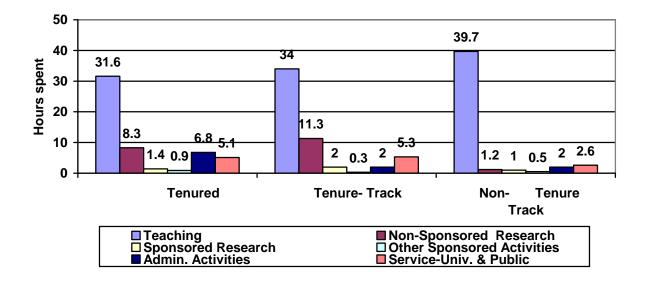
	Undergraduate		
	SCH	%	
Tenured	74,813	49.0	
Tenure-Track	24,525	16.1	
Non-T/TT Full-Time Term Instructors	10,403	6.8	
T/TT and Full-Time Subtotal	109,741	71.9	
Non-Tenure Track	41,627	27.3	
Graduate Assistants	1,212	0.8	
Total	152,580		



#### 5. How much time do faculty spend on teaching students relative to doing research?

**Total Hours Worked by Faculty Per Week** 

	Tenured	Tenure- Track	Non-Tenure Track	All Faculty
Teaching	31.6	34.0	39.7	33.2
Non-Sponsored Research	8.3	11.3	1.2	8.0
Sponsored Research	1.4	2.0	1.0	1.5
Other Sponsored Activities	0.9	0.3	0.5	0.8
Admin. Activities	6.8	2.0	2.0	5.2
Service-Univ. & Public	5.1	5.3	2.6	4.8
Total - All Activities	54.1	54.9	46.9	53.5



Tenure and tenure-track faculty on average spend more than 33.2 hours in instructional activities directly impacting students. These activities include preparation of lectures, grading papers, individual instruction, undergraduate student research, and curriculum development. Faculty spend an average of 5 hours in administrative activities including the administration of academic departments, academic colleges, instructional programs and student advising. Faculty also spend about 10 hours per week on sponsored and non-sponsored research intended to enhance their teaching related activities. These include research projects funded by state, federal, private sources, including outreach and service activities.

## 6. Why do our universities engage in activities besides teaching?

Engagement by faculty in non-teaching activities including research, visual and performing arts, professional and community service, and economic development benefits student learning by bringing new knowledge and contemporary problem-solving experiences to the classroom. Such activities also help faculty to engage students more effectively in their major, in their future profession and in leadership development. Other instructional staff (i.e., non-tenured and non-probationary faculty) devote nearly all of their time to teaching duties.

University of Northern Iowa faculty engage in a broad range of service and outreach activities at the University, local, state, national and international levels; contributing their expertise to various government and non-governmental organizations and efforts. UNI faculty serve as officers for their professional organizations, provide leadership for state and local school and community improvement initiatives, and volunteer with international organizations. With an emphasis on experiential learning and internship experiences for students, faculty often include students in their University and community service activities.

The Office of Sponsored Programs at the University maintains a database of research/grant activity. This data reflects the number and dollar value of externally funded grants and contracts requested by and awarded for faculty and staff for sponsored projects. The data does not include federal financial aid, grants for facilities construction and renovation, and nongovernmental grants administered by the University of Northern Iowa Foundation.

During the fiscal year ending June 30, 2008, there were 224 sponsored project proposals submitted and 174 awards made to the University from federal government, state government, and private sources during the reporting period. Sponsored project awards total \$36,771,923 which include \$26,350,721 received from federal sources; \$4,804,398 from state sources; and \$5,616,804 from other sources. This is approximately a 125.9% increase in total award dollars since the previous report two years ago.

#### 7. How do we know our universities are doing a good job?

Measures of our success include accomplishments by our faculty, staff, students, and alumni as well as recognitions received by our academic programs, colleges, and the university as a whole. Few highlights are listed below:

- The Carnegie Foundation granted the University of Northern Iowa a special designation in Community Engagement: Curricular Engagement and Outreach and Partnerships. This new designation reflects the foundation's recognition of UNI's strong commitment to community service on a local, regional, national and global level.
- For the twelfth consecutive year, the University of Northern Iowa is ranked second in the
  "Midwestern Universities -- Master's" category for public universities, according to "U.S.
  News & World Report's" 2009 "America's Best Colleges" guidebook. The magazine's
  ranking criteria include peer assessment, academic reputation, retention, faculty
  resources, student selectivity, financial resources, graduation-rate performance, and
  alumni giving rate. UNI also ranked 17th on a combined list of public and private
  Midwest regional universities.
- The Education Trust named UNI first among peer institutions nationally for overall high performance in graduation rates, and "Kiplinger's Personal Finance Magazine" has ranked UNI among the nation's "Top 100 Values in Public Colleges."
- Over the past several years, in the CPA Exam, about 60 percent of UNI's accounting students who attempted all four parts of the exam within the calendar year they graduated passed all four parts on the first try. That's approximately five times greater than comparable national statistics.
- Comparing the UNI Jazz Studies program with other programs across the nation, Arts Midwest saluted the UNI program as "one of the best."
- Mary Losch, associate professor of psychology, and assistant director of our Center for Social and Behavioral Research, received the largest single grant in UNI's history - 11.5 million dollars over five years to implement 5 projects to reduce unintended pregnancy in lowa.
- Alexa Warrick, a double major in Biology and Spanish, was awarded a Goldwater Scholarship for her pursuit and potential contributions in a career in the natural sciences.
- In the National Study of Student Engagement (NSSE) administered in the academic year 08-09
  - 89% of seniors said that they would attend this institution if they started over again
  - 91% of seniors rated their entire educational experience as good or excellent
- Nancy Aossey (Marketing '82, MBA '84), president and CEO of International Medical Corps (IMC), now a \$100 million relief organization, received the 2007 Distinguished Alumnus Award from the American Association of State Colleges and Universities (AASCU) for dedication and commitment toward her cause.

#### Conclusions

Overall, this 2009 UNI Annual Governance Report on Faculty Activities indicates the University continues to achieve its primary mission of teaching, while also effectively meeting, appropriate levels of accomplishment in the areas of research/scholarship and service. Faculty at the University continue to exemplify the teacher/scholar model and contribute to the accomplishment of the University's mission in accordance with its strategic plan. Additionally, this report reflects the University's continued utilization of the faculty portfolio model both as a management policy and as a performance evaluation tool. This strategy allows the University to more effectively organize, monitor, and report faculty activity.